# UNITED STATES SECURITIES AND EXCHANGE COMMISSION

Washington, D.C. 20549

#### FORM 8-K

CURRENT REPORT
Pursuant to Section 13 or 15(d)
of the Securities Exchange Act of 1934

Date of Report (Date of earliest event reported): August 29, 2022

#### **AVITA Medical, Inc.**

(Exact name of registrant as specified in its charter)

Delaware (State or other jurisdiction of incorporation) 001-39059 (Commission File Number) 85-1021707 (IRS Employer Identification No.)

28159 Avenue Stanford, Suite 220, Valencia, CA 91355 (Address of principal executive offices, including Zip Code) 661.367.9170

N/A

(Former name or former address, if changed since last report)

Check the appropriate box below if the Form 8-K filing is intended to simultaneously satisfy the filing obligation of the registrant under any of the following provisions:

- $\ \square$  Written communications pursuant to Rule 425 under the Securities Act (17 CFR 230.425)
- □ Soliciting material pursuant to Rule 14a-12 under the Exchange Act (17 CFR 240.14a-12)
- ☐ Pre-commencement communications pursuant to Rule 14d-2(b) under the Exchange Act (17 CFR 240.14d-2(b))
- ☐ Pre-commencement communications pursuant to Rule 13e-4(c) under the Exchange Act (17 CFR 240.13e-4(c))

Securities registered pursuant to Section 12(b) of the Act:

Trading Symbol(s)

Common Stock, par value \$0.0001 per share

Trading Symbol(s)

Name of each exchange on which registered

RCEL

The Nasdaq Stock Market LLC

Indicate by check mark whether the registrant is an emerging growth company as defined in Rule 405 of the Securities Act of 1933 or Rule 12b-2 of the Securities Exchange Act of 1934. Emerging growth company  $\boxtimes$ 

If an emerging growth company, indicate by check mark if the registrant has elected not to use the extended transition period for complying with any new or revised financial accounting standards provided pursuant to Section 13(a) of the Exchange Act.  $\Box$ 

#### tem 7.01 Reg Fd Disclosure.

On August 29, 2022, AVITA Medical, Inc. posted a Company Update slide deck to its website. A copy of the slide deck is attached hereto as Exhibit 99.1.

The information under Item 7.01 and in Item 9.01 below is being furnished and shall not be deemed to be "filed" for purposes of Section 18 of the Securities Exchange Act of 1934 and shall not be deemed incorporated by reference into any filing made under the Securities Act of 1933 except as expressly set forth by a specific reference in such filing.

#### Item 9.01. Financial Statements and Exhibits.

(d) Exhibits.

Exhibit No. Description

99.1 Company Update

104 Cover Page Interactive Data File (embedded within the Inline XBRL document).

SIGNATURE

Pursuant to the requirements of the Securities Exchange Act of 1934, the registrant has duly caused this report to be signed on its behalf by the undersigned hereunto duly authorized.

Date: August 30, 2022

#### AVITA MEDICAL, INC.

By: /s/ Donna Shiroma
Name: Donna Shiroma
Title: General Counsel



©Copyright 2022 AVITA Medical. All Rights Rese

#### Legal Disclaimers



Certain statements in this presentation and the accompanying oral commentary are "forward-looking statements" within the meaning of the Private Securities Litigation Reform Act of 1995. All statements other than statements of historical facts contained in this presentation, including statements regarding our future financial condition, technology platform, development strategy, prospective products, pipeline and milestones, regulatory objectives, expected payments from and outcomes of collaborations, and likelihood of success, are forward-looking statements. Such statements are predictions only and involve known and unknown risks, uncertainties and other important factors that may cause our actual results, performance or achievements to be materially different from any future results, performance or achievements expressed or implied by the forward-looking statements. These risks and uncertainties include, among others, the costs, timing and results of clinical trials and other development activities; the uncertainties inherent in the initiation and enrollment of clinical trials; the uncertainties associated with the COVID-19 pandemic; the unpredictability of the timing and results of regulatory submissions and reviews; market acceptance for approved products and innovative therapeutic treatments; competition; the possible impairment of, inability to obtain and costs of obtaining intellectual property rights; and possible safety or efficacy concerns, general business, financial and accounting risks and litigation. Because forward-looking statements are inherently subject to risks and uncertainties, some of which cannot be predicted or quantified and some of which are beyond our control, you should not rely on these forward-looking statements as predictions of future events. More information concerning AVITA Medical as well as the aforementioned risks and uncertainties is available in our public filings with the U.S. Securities and Exchange Commission, including our most recent Quarterly Report on Form 10-Q for t

AVITA Medical's products are Rx only. Please reference the Instructions for Use for more information on indications, contraindications, warnings, precautions and adverse events

In the United States, RECELL® is approved for use in patients suffering acute thermal burns. Use of RECELL in other patient populations is either prohibited by United States law or may be made available pursuant to a relevant investigational device exemption granted by the FDA (and likewise limited by United States law to investigational use only).

# Transforming Lives with Skin Regeneration



- RECELL® System: FDA approved for the treatment of acute thermal burns
  - Proprietary Spray-On Skin<sup>TM</sup> offers life changing benefits
  - o Point of care technology that is safe & effective
  - o Published health economic model demonstrating hospital cost savings
- · Deep scientific and clinical pedigree
  - 2 randomized controlled trials and 1st PMA in burns in > 20yrs
  - o >15,000 patients, >330 publications and presentations
- · Ongoing platform expansion: Multi-billion Dollar U.S. market opportunity
  - o Platform technology with numerous adjacent applications
  - PMA label expansion underway with PMA supplements for two indications in 2022
  - o Proof of concept established for cell-based gene therapy and aesthetics



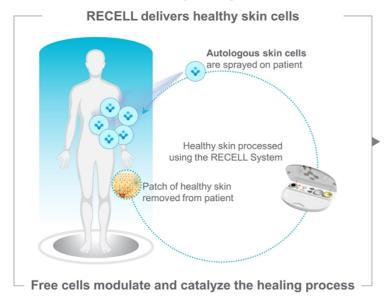


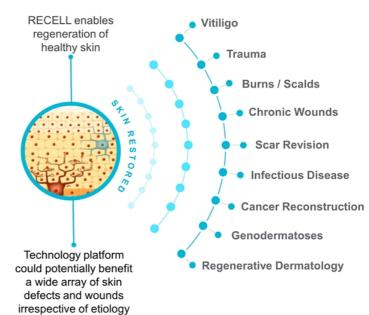
Revolutionary treatment using a patient's own skin for life-changing outcomes

# One Platform. Endless Possibilities.









In the U.S., RECELL is approved for acute thermal burns. Use of RECELL in other indications is either (1) limited by United States law to investigational use; or (2) otherwise prohibited.



#### Recent Key Accomplishments



- Commercial Revenue Growth YoY of +39% in the First Half of 2022 and +23% in the Second Quarter 2022
- Soft Tissue Pivotal Trial: Topline Results
- Vitiligo Pivotal Trial: Enrollment & 6-month Follow-up Complete
- FDA Approval & Launch of New "Ease of Use" RECELL Device
- PMDA Approval of Burns in Japan and cases completed
- Initial Proof of Concept for EB and Rejuvenation (Delivery of Modified Skin Cells in Suspension)

#### Projected Key Milestones



•	Top Line Results and Vitiligo FDA Submission / Vitiligo Commercial launch	H2 '22 / H2 '23
•	Soft Tissue FDA Submission / Soft Tissue Commercial Launch	H2 '22 / H2 '23
•	Reimbursement & Commercial Launch of Burns in Japan	H2 '22
•	FDA Meeting Regarding IND Enabling Studies (EB & Rejuvenation)	H2 '22

Quarters referenced in calendar year. As of January 1, 2022 Avita Medical is reporting on a calendar year basis.

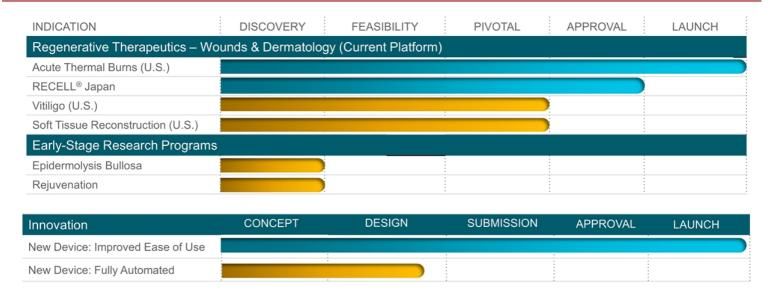


Development Pipeline and Growth Potential



# Focused Pipeline with Strong Growth Potential





#### Focused Effort on Business Development to Supplement Pipeline

In the U.S., RECELL is approved for acute thermal burns. Use of RECELL in other indications is either (1) limited by United States law to investigational use; or (2) otherwise prohibited.

# Market Opportunity of Pipeline Exceeds \$22 Billion

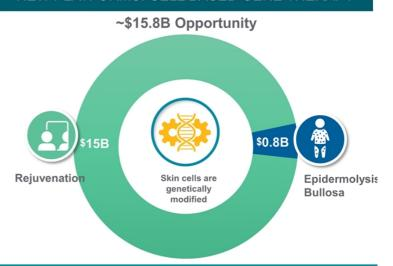


#### **EXISTING PLATFORM**

#### ~\$6.8B Opportunity



#### NEW PLATFORMS: CELL BASED GENE THERAPY



> \$22 Billion in Combined TOTAL ADDRESSABLE MARKET

Ω

# Current Platform: Efficacy is Well Demonstrated



F	TUDIED	
	Patients (in Published Studies)	Number of Publications & Presentations
ACUTE WOUNDS (Including Thermal Burns)	1,852	255
DEFECTS/ VITILIGO	453	58
CHRONIC WOUNDS	143	19

Highly De-risked
Pipeline with
>15,000 Patients
Treated Globally

A Common Goal: Full Skin Restoration (Re-epithelialization and Re-pigmentation)

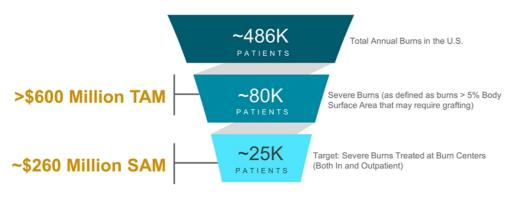
In the U.S., RECELL is approved for acute thermal burns. Use of RECELL in other indications is either (1) limited by United States law to investigational use; or (2) otherwis prohibited.

c

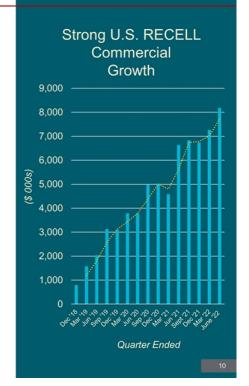
# Thermal Burns: U.S. Target Market Expanded to Include Small Burns and Outpatient

# avita





Outpatient Pass Through Code Opens Doors to Small Burns and Expands Serviceable Market Opportunity



# New Ease of Use Device FDA Approved & Launched





Only 1 Set of Hands Required in the Sterile Field; Steps Reduced By 33%

\* Market Research March 2020 HCPs

# Approval of Burns Received in Japan



#### **BACKGROUND**



AVITA Medical Commercial Partner: COSMOTEC, an M3 Company



INDICATION: Burns

Additional Indication(s) to Follow Based on U.S. Pivotal Clinical Data



#### LAUNCH:

Following Ministry of Health, Labour, and Welfare (MHLW) decision on reimbursement pricing, anticipated Q4 '22

#### PATIENT FUNNEL - BURNS ADDRESSABLE MARKET



#### Reimbursement and Commercial Launch Anticipated in Q4 '22

Furue M, Yamazaki S, Jimbow K, Tsuchida T, Amagai M, Tanaka T et al. Prevalence of dermatological disorders in Japan: a nationwide, cross-sectional, seasonal, multi-center, hospital-based study. J Dermatol. 2011 April; 38(4):310-20, Japan Health System Review, 2018. Additional estimates based on data from 2016 JSBI National Burns Repository, <a href="https://injuryprevention.bmj.com/content/26/Suppl 2/i36#F2">https://injuryprevention.bmj.com/content/26/Suppl 2/i36#F2</a> and Cosmotec estimates

# Soft Tissue Repair Will Expand the Burns Business to Encompass All Acute Wounds

# avitā

#### **OPPORTUNITY ESTIMATION**



In the U.S., RECELL is approved for acute thermal burns. Use of RECELL in other indications is either (1) limited by United States law to investigational use; or (2) otherwise prohibited. In the United States, RECELL is not approved for use in pediatrics. Use of RECELL in this case was performed internationally where the indication is approved.



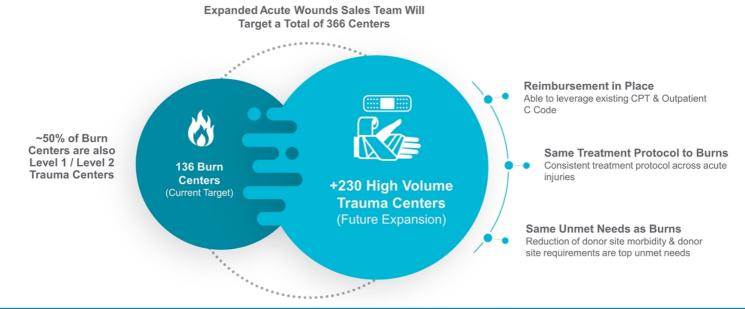
POST DEBRIDEMENT OF INJURY



Poster: Use of regenerative suspension in the treatment of a complex de-gloving injury. Ian M Smith,

# Soft Tissue Synergies with Current Commercial Burn Focus





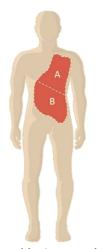
Large opportunity that leverages existing burns infrastructure

In the U.S., RECELL is approved for acute thermal burns. Use of RECELL in other indications is either (1) limited by United States law to investigational use; or (2) otherwise prohibited. In the United States, RECELL is not approved for use in pediatrics. Use of RECELL in this case was performed internationally where the indication is approved.

4.4

# Soft Tissue Indication on Track for FDA Submission





#### **Effectiveness Data**

As seen with burns treatment with RECELL, the study confirms use of less donor skin relative to the standard of care control (conventional skin grafting).

#### **Safety Data**

Preliminary review of adverse events shows consistency with prior RECELL experience

Within-subject comparisons (treatment site healing and donor site size)

#### FDA Submission Expected in H2 '22 with Approval in H2 '23

In the U.S., RECELL is approved for acute thermal burns. Use of RECELL in other indications is either (1) limited by United States law to investigational use; or (2) otherwise prohibited.

#### Patient treated for necrotizing fasciitis



TREATMENT DAY



# Vitiligo: Debilitating Disease with a Large Market Opportunity





Vitiligo impacts quality of life (QoL) – 25% of patients with vitiligo reported a DLQI >10, which indicates severe QoL reductions, compared with 34% in psoriasis patients



Concentrated HCP base: Estimating <1,000 procedural dermatologists and plastic surgeons with interest in treating vitiligo

Advances in Vitiligo: An Update on Medical and Surgical Treatments. A. Dillon, et al. J Clin Aesth Derm. 2017. Willingness-to-Pay and Quality of Life in Patients with Vitiligo. Radike, et al. BJD. 2009. In the U.S., RECELL is approved for acute thermal burns. Use of RECELL in other indications is either (1) limited by United States law to investigational use; or (2) otherwise prohibited.

# Vitiligo Indication on Track for FDA Submission



#### **KEY UPDATES**

- Blinded Within-Subject Study to Evaluate the Safety & Effectiveness of RECELL for Repigmentation of Stable Vitiligo
  - Study 6-month follow-up completed
  - FDA Submission expected in H2 '22
  - · Approval expected in H2 '23
- New Vitiligo Automated Device in development



# Patient from a Prior Study at 6 MONTHS RECELL-treated area was 100% re-pigmented



omen L, Vrijman C, Tjin EP, Krebbers G, de Rie MA, Luiten RM, van der Veen JW, Wolkerstorfer A. Autologous cell suspension transplantation using a cell extraction device in segmental vitligo and piebaldism patients: a randomized controlled pilot study. Journal of the American Academy of Dermatology. 2015 Jul;73(1):170-2.

#### POTENTIAL RECELL BENEFITS

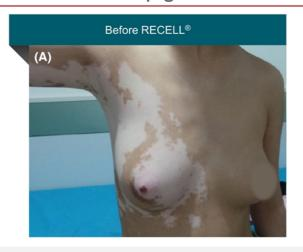
For Stable Vitiligo: Segmental & Non-Segmental

Durable: One-time treatment

\*NB-UVB protocol per Vitiligo Working Group recommendations JAAD 2017. In the United States, RECELL is not approved for treatment of vitiligo.

# RECELL Case: Repigmentation of the Nipple-Areola Complex







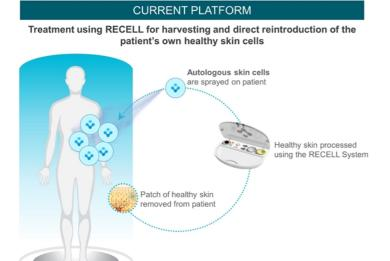
- 23 year old female with vitiligo.
  Donor skin was harvested from adjacent unaffected areas.
  Depigmented epidermis was removed using dermaprasion.
- The cellular suspension was then sprayed on both the recipient and donor areas (expansion ratio ranged from 1:20-1:40).

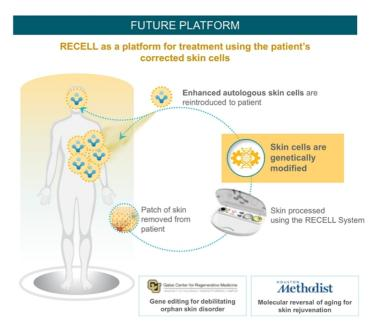
Established Track Record in Vitiligo: 1,000 patients treated internationally & 12 peer-reviewed publications showing positive outcomes

Yu et al. Repigmentation of nipple-areola complex after RECELL® treatment on breast vitiligo. Journal of Cosmetic Dermatology, 2021 In the United States, RECELL is not approved for use with patients suffering vitiligo.

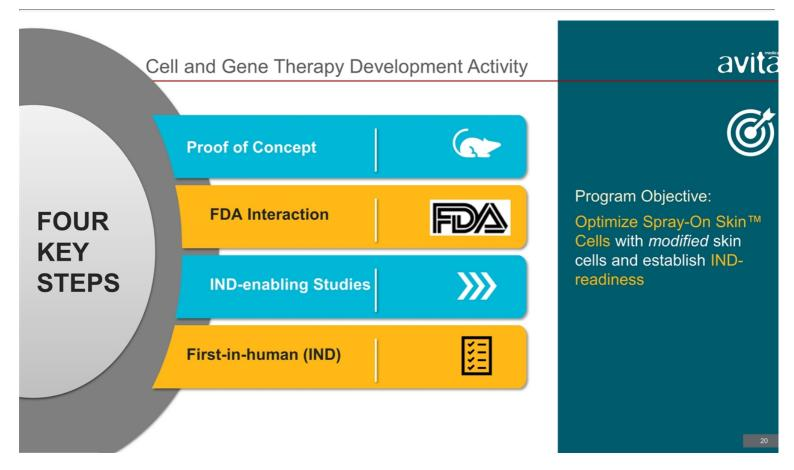
# RECELL in Genetic Skin Defects and Rejuvenation







In the U.S., RECELL is approved for acute thermal burns. Use of RECELL in other indications is either (1) limited by United States law to investigational use; or (2) otherwise prohibited.



# Sizeable Market Opportunity Estimated in EB, Given Orphan Pricing Potential



#### **OPPORTUNITY ESTIMATION**

# 25-50,000 people US Prevalence of Epidermolysis Bullosa Patients TAM S840 Million Patients with RDEB sub-type<sup>2</sup>

#### POTENTIAL COMPETITIVE ADVANTAGES



Suspension is potentially more cost effective to generate, transport and apply vs cultured sheet grafts



iPSC-based technology enables banking of cells for future treatments



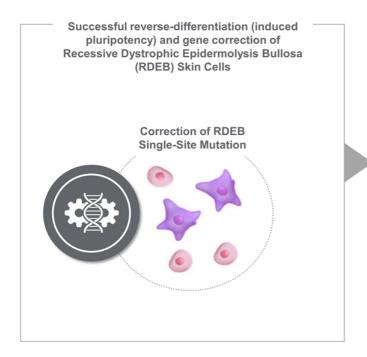
Ex vivo gene editing of skin cells has a safety advantage over *in vivo* gene therapeutics

#### ~\$840M target US market opportunity, assuming \$850,0004 per patient / treatment

1. Has et al, "Consensus reclassification of inherited epidermolysis bullosa and other disorders with skin fragility." Br J of Dermatology. 2020. Range 1,100-2,500. 2. DEB prevalence estimated as 6/million. RDEB estimated to be approximately half of DEB prevalence = 3/million. Range: 1.35- 8/million. Fine et al, "Epidemiology of Inherited Epidermolysis Bullosa..." JAMA, 2016. 3.. Luxturna (gene therapy for a rare, inherited retinal disease that can lead to blindness) was priced at \$850,000 for a population between 1000-2000 patients in US. Zolgensma for spinal muscular atrophy is priced at \$2.1 million

#### Skin Regeneration from Corrected Autologous Skin Cell Suspension





# In Vivo Evaluation of Gene-corrected Skin Cells Immunocompromised mouse model Full-thickness injury created Recapitulated human dermis Application of corrected cells

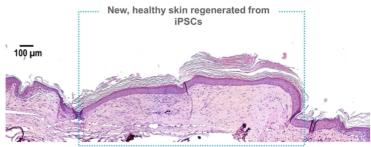
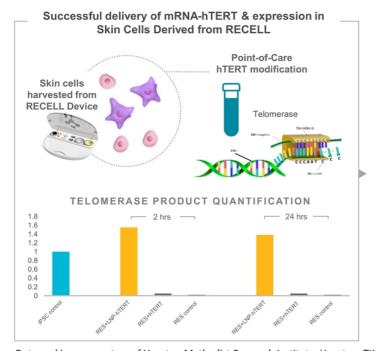


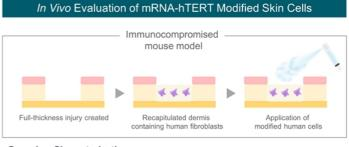
Image courtesy of Gates Center for Regenerative Medicine, University of Colorado

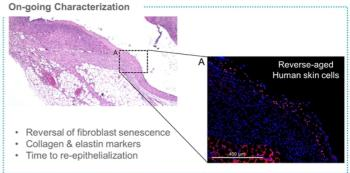
# Reverse Aging of Skin Cells Derived using the RECELL Device





Data and image courtesy of Houston Methodist Research Institute, Houston, TX





22

#### Exploring Novel RNA-Based Approach for Rejuvenation





# Methodist

- Patented RNA technology for delivery of telomerase enzyme to aged cells
- Demonstrated reversal of aging and return of functionality in cells of progeria patients (human model of accelerated aging)



- Patented and proprietary Spray-On Skin™ Cells technology and device (RECELL)
- Expertise in skin regeneration, including in preclinical models

avita

 Strong track record and expertise in clinical development and commercialization

# Patient Funnel and Addressable Market

~8.3M

PEOPLE/Yr

People Who Underwent Facial Aesthetic Procedures Aimed at Improving Skin Tightness, Texture & Evenness in Skin Tone <sup>1</sup>

~1M

Target: People Who Undergo Aggressive Facial Lifting & Tightening Procedures<sup>2</sup>

\$15 Billion TAM

Sponsored research exploring use of telomerase for molecular reversal of skin cell aging

\*1. 2020 Plastic Surgery Statistics Report, 2. 2020 Plastic Surgery Statistics Report (Defined as Facelifts, Ablative Laser, Dermabrasion, Non-Surgical Skin Tightening) In the U.S., RECELL is approved for acute thermal burns in patients > 18 years. Use of RECELL in other indications is either (1) limited by United States law to investigational use; or (2) otherwise prohibited.

# Exploring Cell-Based Gene Therapy for Epidermolysis Bullosa



#### THE CHALLENGE



## DEBILITATING

Skin fragility, disability, cancer

#### HIGH UNMET NEED

No FDA-approved treatment, only palliative measures

#### **COST BURDEN**

Care of \$200K-\$500K per year per patient

#### THE OPPORTUNITY



**CURATIVE**: Technology for precise correction of genetic defect & banking for future use (vs ameliorating symptoms)



**EFFICIENT**: Suspension-based approach eliminates growth & transport of fragile skin sheets



**CONVENIENT**: Suspension-based product simplifies application onto patient wounds (vs surgical anchoring of epidermal sheets which can result in issues with "take rates")



Corporate



# Financial Overview



	12 Months Ended June 30			Unaudited 12 Months Ended December 31		Unaudited 3 Months Ended June 30		
(USD in \$000s)	2018 2019		2020	2021	2020	2021	2021	2022
Commercial Sales	929	5,474	14,263	21,483	17,918	25,091	6,699	8,242
BARDA Sales	-	-	-	7,749	-	7,934	3,605	93
Total Revenue	929	5,474	14,263	29,232	17,918	33,025	10,304	8,335
Gross Profit	383	4,203	11,290	23,283	14,660	26,921	8,251	6,949
BARDA Income	7,734	5,921	3,926	2,055	2,534	1,590	440	551
Cash, Cash Equivalents & Marketable Securities	10,986	20,174	73,639	110,746	59,765	104,852	110,746	91,098

#### Analysts

- Matt O'Brien, Piper (U.S.) Josh Jennings, Cowen (U.S.) Ryan Zimmerman, BTIG (U.S.)
- Brooks O'Neil, Lake Street (U.S.) Lyanne Harrison, BofA Global Research (AUS) Shane Ponraj, MorningStar (AUS)
- Chris Kallos, MST (AUS) John Hester, Bell Potter (AUS) Shane Storey, Wilsons (AUS)

NASDAQ ticker symbol: RCEL

ASX ticker symbol:

# A Global Total of 19 Granted Patents & 25 Pending Applications



#### ROBUST PROTECTION ACROSS PATENT FAMILIES

Cell Suspension Preparation Technique and Use

Commercial RECELL device, composition of matter, and associated methods of use

Cell Suspension And Use Thereof

Method of preparing cell suspension with exogenous agent to promote wound healing

Systems and Methods for Tissue Processing and Preparation of Cell Suspension Therefrom

Automated system for preparing cell suspension and method of production

Devices, Methods, and Kits for Preparing a Cell Suspension

All-in-one RECELL kit, system, and associated method of use

Methods and Systems for Identifying a Cell Suspension with Therapeutic Potential and Related Compositions

Methods and systems for validating the use of a cell suspension for administration to a patient

Regenerative Bioactive Suspension Derived From Freshly Disaggregated Tissue

Cell-free supernate form of RES, which has standalone regenerative activity

# EXPANDING PORTFOLIO TO SUPPORT CURRENT AND FUTURE INDICATIONS



Next Generation RECELL devices to improve ease of use in burns and pipeline indications



Potential to license patented technology for telomerase mRNA that has the potential to reverse aging of skin cells



Potential to license technologies for suspensionbased delivery of genetically modified cells, with applications to genetic skin disorders

Robust and Expanding Patent Estate: Expiration through 2040

AVITA Medical owns granted patents in USA, China, Japan, Australia, France, Germany, Italy, Spain, United Kingdom, Brazil and Hong Kong, as well as pending patent applications in USA, Australia, China, Canada, EPO, Japan, and Hong Kong.

# **AVITA Leadership Team**





Dr. Michael S. Perry CEO >30 years experience



Michael Holder CFO >30 years experience



>20 years experience



>25 years experience



>25 years experience



General Counsel >20 years experience

















#### Recent Key Accomplishments



- Commercial Revenue Growth YoY of +39% in the First Half of 2022 and +23% in the Second Quarter 2022
- Soft Tissue Pivotal Trial: Topline Results
- Vitiligo Pivotal Trial: Enrollment & 6-month Follow-up Complete
- FDA Approval & Launch of New "Ease of Use" RECELL Device
- PMDA Approval of Burns in Japan and cases completed
- Initial Proof of Concept for EB and Rejuvenation (Delivery of Modified Skin Cells in Suspension)

#### Projected Key Milestones



Top Line Results and Vitiligo FDA Submission / Vitiligo Commercial launch	H2 '22 / H2 '23
Soft Tissue FDA Submission / Soft Tissue Commercial Launch	H2 '22 / H2 '23
Reimbursement & Commercial Launch of Burns in Japan	H2 '22
FDA Meeting Regarding IND Enabling Studies (EB & Rejuvenation)	H2 '22

Quarters referenced in calendar year. As of January 1, 2022 Avita Medical is reporting on a calendar year basis.

#### Risk Factors and Disclosures



- There are numerous risk factors involved with the Company's business. Some of these risks can be mitigated by the use of safeguards and appropriate systems and controls, but some
  are outside the control of the Company and cannot be mitigated. Accordingly, an investment in the Company carries no guarantee with respect to the payment of dividends, return of
  capital or price at which securities will trade. The following is a summary of the more material matters to be considered. However, this summary is not exhaustive. Potential investor
  should consult their professional advisors before deciding whether to invest.
- Technological Change: Technological change presents the Company with significant opportunities for growth. However, the risk remains that any competitor may introduce new technology enabling it to gain a significant competitive advantage over the Company.
- Reliance on key personnel: The Company's success depends to a significant extent upon its key management personnel, as well as other management and technical personnel including sub-contractors. The loss of the services of any such personnel could have an adverse effect on the Company.
- Competition: The Company competes with other companies in the United States as well as in Australia and internationally. Some of these companies have greater financial and other resources than the Company and, as a result, may be in a better position to compete for future business opportunities. There can be no assurance that the Company can compete effectively with these companies.
- Patent Protection: The patent protection that the Company may obtain varies from product to product and country to country and may not be sufficient, including to maintain product exclusivity. Patent rights are also limited in time and do not always provide effective protection for products and services: competitors may successfully avoid patents through design innovation, the Company may not hold sufficient evidence of infringement to bring suit, or the infringement claim may not result in a decision that the rights are valid, enforceable or infringed. Legislation or regulatory actions subsequent to the filing date of a patent application may affect what an applicant is entitled to claim in a pending application and may also affect whether a granted patent can be enforced in certain circumstances. Laws relating to biotechnology remain the subject of ongoing political controversy in some countries. The risk of changed laws affecting patent rights is generally considered greater for the biotechnology field than in other longer established fields.
- Change in government policy and legislation: Any material adverse changes in relevant government policies or legislation of Australia / United States may affect the viability and profitability of the Company, and consequent returns to investors. The activities of the Company are subject to various federal, state and local laws governing prospecting, development, production, taxes, labor standards and occupational health and safety, and other matters.
- Clinical Studies to Support Any Regulatory Applications for Additional Commercial Applications: The Company cannot guarantee that any clinical trials will be conducted as planned or completed on schedule, if at all. As a result, we may not achieve the expected clinical milestones necessary for approval by the FDA, or other regulators, for the use of RECELL® System for additional applications in the United States or other countries. A failure or delay in a clinical study or regulatory application can occur at any stage. Delays can be costly and could negatively affect our ability to complete clinical trials for our product candidates. If we are not able to successfully complete clinical trials, we will not be able to obtain regulatory approval for the use of our product for additional applications, all of which could have a material adverse effect on our business, financial condition and results of operations.

#### Important Safety Information



- INDICATIONS FOR USE: The RECELL® Autologous Cell Harvesting Device is indicated for the treatment of acute thermal burn wounds. The RECELL device is used by an appropriately-licensed healthcare professional at the patient's point of care to prepare autologous RES® Regenerative Epidermal Suspension for direct application to acute partial-thickness thermal burn wounds in patients 18 years of age and older or application in combination with meshed autografting for acute full-thickness thermal burn wounds in pediatric and adult patients.
- CONTRAINDICATIONS: RECELL is contraindicated for: the treatment of wounds clinically diagnosed as infected or with necrotic tissue, the treatment of patients with a known hypersensitivity to trypsin or compound sodium lactate (Hartmann's) solution, patients having a known hypersensitivity to anesthetics, adrenaline/epinephrine, povidone-iodine, or chlorhexidine solutions.
- WARNINGS: Autologous use only. Wound beds treated with a cytotoxic agent (e.g., silver sulfadiazine) should be rinsed prior to application of the cell suspension.
   RECELL is provided sterile and is intended for single-use. Do not use if packaging is damaged or expired. Choose a donor site with no evidence of cellulitis or infection and process skin immediately. A skin sample should require between 15 and 30 minutes contact with Enzyme. Contact in excess of 60 minutes is not recommended.
   RECELL Enzyme is animal derived and freedom from infectious agents cannot be guaranteed.
- PRECAUTIONS: RECELL is not intended for use without meshed autograft for treatment of full-thickness burn wounds. The safety and effectiveness of RECELL without meshed autograft have not been established for treatment of partial-thickness burn wounds: on the hands and articulating joints, >320 cm2, in patients with wounds totaling >20% total body surface area (TBSA). The safety and effectiveness of RECELL with autografting have not been established for treatment of full-thickness burn wounds: on the hands and articulated joints, and in patients younger than 28 days of age (neonates).
- SPECIAL PATIENT POPULATIONS: The safety and effectiveness of RECELL have not been established for treatment of acute thermal partial-thickness burn wounds in pediatric patients younger than 18 years of age.



# RECELL Process For Autologous Cell Harvesting and Application















# RECELL Spray-On Skin<sup>TM</sup> Treats 80cm<sup>2</sup> of Skin from a 1cm<sup>2</sup> Biopsy



#### **AUTOLOGOUS**

Cell Harvesting Device that delivers Spray-On Skin Cells within 30 minutes at the point of care

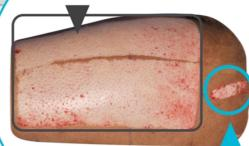
# SPLIT-THICKNESS SKIN GRAFT DONOR SITE

#### COMPLETE

Full range of skin cell types with re-pigmentation

#### **ACTIVATED**

Fresh (non-cultured cells) with the "free edge healing cascade"



#### **SAFE & EFFECTIVE**

2 randomized controlled trials supporting PMA 1st PMA burn product approval ~20 yrs 10K+ patients worldwide >150 peer reviewed articles

#### **DONOR SPARING**

Treatment area = 80x donor area (credit card size skin sample can treat an entire adult back) **RECELL DONOR SITE** 

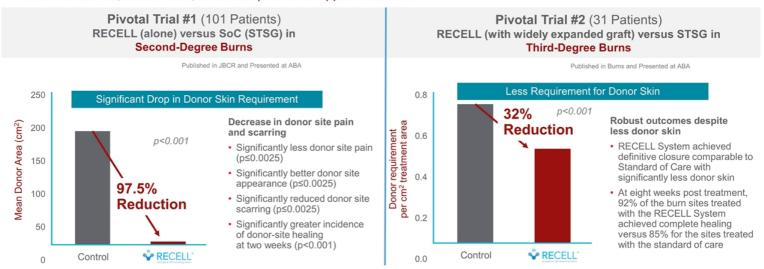
# PUBLISHED HEALTH ECONOMIC DATA

Demonstrating significant savings to the health care system

## 1st Premarket Approval Treatment in Burns in 20 Years



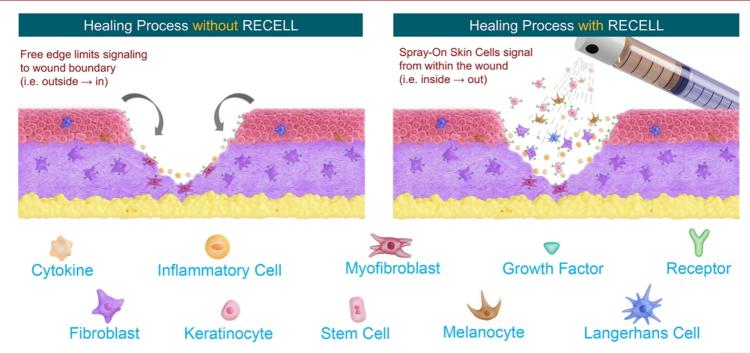
Dual multi-center, randomized, controlled premarket approval studies



Comparable healing and long-term outcomes for burn sites with significantly less donor skin required

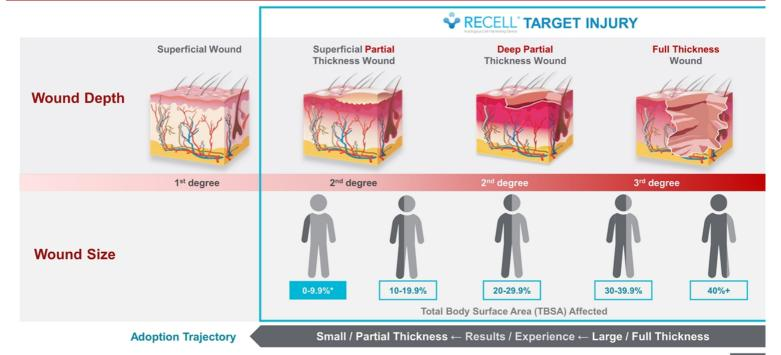
# RECELL "Free Edge" Advantage





# Skin Injury Framework





For more information on RECELL's indication for use, please go to www.recellsystem.com.

#### Published Health Economic Model: Demonstrates Patient and Health Care System Benefits

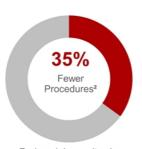
RECELL saves the hospital money in in-patient scenarios where the burn is 10% Total Body Surface Area (TBSA) or greater

#### **Transforming Care**

Can reduce costs and accelerate recovery by decreasing the number of painful procedures and length of stay in hospital



Fewer procedures and faster healing times get patients home more quickly



Reduced donor site size and greater meshing ratio enables permanent closure with fewer invasive autograft procedures



Shorter and fewer procedures, decreased length of stay, and reduced resource use translates into burn center savings

#### **VALIDATED MODEL**

- 21 abstracts on RECELL health economics since launch
- 17+ Burn Centers contributing to the RECELL abstracts and publications
- · Two publications
- · Customized Budget Impact calculator
- · Leader of health economics in burns

Park JH, Heggie KM, Edgar DW, Bulsara MK, Wood FM. Does the type of skin replacement surgery influence the rate of infection in acute burn injured patients? Burns 2013;39:1386-90. https://doi.org/10.1016/j.burns.2013.03.015 Kowal, S., Kruger, E., Bilir, P. et al. Adv Ther (2019). https://doi.org/10.1007/s12325-019-00961-2